





Welcome

Mark Rossiter

Executive Director, Regulatory Standards & Enforcement

Session Agenda





- 1. Waste Levy changes
- 2. Changes to permissions
- 3. Waste Levy Portal demonstration
 - Logging into the EPA portal
 - Submitting statements including sign off
 - Validating adjustments
 - Using the Waste Levy Portal Dashboard
- 4. Waste Levy Q&A
- 5. Why do we need Waste Mass Balance reporting?
- 6. Waste Mass Balance timeframes
- 7. Walkthrough of Waste Mass Balance Template
- 8. Waste Mass Balance Q&A






Waste Levy Overview

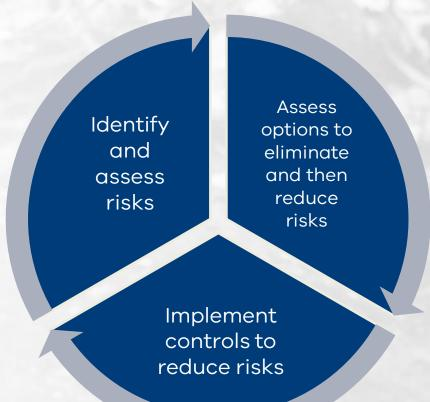
Dan Hunt

Director, Regulatory Programs

Victoria's new Waste laws







Environment Protection Regulations

Second Exposure Draft

TABLE OF PROPOSALS

Propos	sal	P
Chapt	er 1—Preliminary	
Part 1	.1—Introductory matters	
1	Objectives	
2	Authorising provision	
3	Commencement	
4	Definitions	
5	Determinations of the Authority	
6	Act compliance notes	
	References to Chapters and Parts	
Chapt	er 2—Contaminated land	
Part 2	.1—Contaminated land	
Divisio	on 1—Prescribed notifiable contamination	
8	Soil contamination	
9	Asbestos in or on soil	
10	Actual or likely contamination of groundwater or surface water	
11	Vapour inhalation pathway (vapour intrusion)	
12	On-site retention of contaminated soil	
13	Prescribed exempt notifiable contamination	
14	Prescribed information for notifications	
Divisio	on 2—Non-aqueous phase liquids	
15	Clean up of non-aqueous phase liquids	
Chapt	er 3—Permissions	
Part 3	.1—General	
16	Permission activities	
17	Matters to be included in permission applications to the	
	Authority	
18	Prescribed conditions under section 64 of the Act	
19	Prescribed circumstances for refusal of permission	
20	Permission conditions	

Consequence based:

Prevention based

Waste levy under the Environment Protection Act 2017



The commencement of the Act introduces a new waste framework with important compliance changes for the waste industry



Naming: On 1 July 2021, "Waste Levy" replaced "Landfill Levy"



Adjustments: Adjustments can now be requested by you, or initiated by EPA, any time after submission of your quarterly statement



Frequency: Waste levy statements must be submitted **quarterly** (October, January, March, July)



Statutory timeframe for payment of waste levy is **64 business days** after the end of the relevant period for which the waste levy is calculated



New system: From 1 October 2021, you will use the new EPA Interaction Portal to submit your waste levy statements and adjustments. Sign up to the new EPA Portal now



The waste recovery rebate can only be claimed for waste transferred for resource recovery within 3 months of the waste being received



Allowable rebates: Priority waste that is soil is no longer an allowable rebate



Waste Levy **rates have changed** www.epa.vic.gov.au/waste-levy

Changes to permissions (licences, permits and registrations)



for waste resource and recovery facilities

1 July 2021

 Licences became operating licences, with new waste codes.

Apply for A13 permission

 Apply through the EPA Portal for a registration for A13 transfer station activity at the landfill by 02 Jan 2022

End Sept 2021

 EPA to commence review of all landfill licences, including updating of conditions

Outcome

 New statutory document issued A05

You may need to apply for an A13 permission to operate a transfer station on your landfill Transfer stations receiving <4000 tonnes/mth of waste and with <5000 m³ of waste stored on site will fall within registration permission tier A13c

Waste received within the boundary of the transfer station of a site with a licence, permit or registration as an A13 scheduled activity, is not subject to waste levy

These changes will enable industry and EPA to better protect the environment and human health.





EPA Waste Levy Portal Demonstration

Katrina Harris

Senior Compliance Programs Officer – Waste Levy

EPA Portal

System demonstration



- How to view, update and submit your quarterly Waste Levy statement for sign off
- Reviewing, modifying and approving your waste levy statement by the Liable Person Signatory
- How to view your adjustments in the EPA Interaction Portal
- Using the new EPA Portal Dashboard





Waste Levy Question Time











Please use the "raise hand" function in the toolbar to ask a question and make sure you take yourself off mute when speaking.

You can also type your question in the chat box.





Introduction to Waste Mass Balance

Lee Mouat

Team Leader, Regulatory Programs



Why Waste Mass Balance reporting?



Waste mass balance will support verifying:

- Landfill waste
- Resource recovery
- Levy exempted activities
- Carried-over waste
- Site-won waste
- Total waste received

Waste mass balance will support demonstrating compliance:

- with GED
- duties relating to industrial waste
- duties relating to priority waste

Waste Mass Balance timelines



- As part of our consultation, we welcome your feedback or queries on Waste Mass Balance
- Email the team at <u>waste.levy@epa.vic.gov.au</u>
- Industry submission due 22 October 2021
- Response to submissions 19 November 2021
- Guideline published December 2021
- Soft introduction in Q3 and Q4 for FY21
- Mandated reporting from Q1 for FY22 with statement submissions





Waste Mass Balance

Template Walkthrough

Nadeem Hussain

Program Leader- Waste Levy

Waste Mass Balance Template

Document Waste Mass Balance Report Template

File name 30080062-F1001-CAL-06

Version V06

Status Draft for EPA comment



Format

The template is structured to represent three simplified waste flows:

- Incoming waste for disposal (subject to levy on receipt)
- Outgoing waste for resource recovery (eligible for allowable rebate claim)
- Waste suitable for on-site use (potential for waste to not be subject to levy or eligible for allowable rebate claim)

Wastes (or other materials) that are temporart stored for either resource recovery or on-site use can also be entered if they are to be stored for longer than 3 months (time limits apply to stockpiled materials and eligiblity for allowable rebate claims)

Field requirements

Certain fields are required for the three simplified waste flows. Follow the three coloured ribbons below on the template to easily see which field are required for each flow type.

Incoming reported cells

Outgoing report cells

Onsite use reported cells



Input to Waste Mass Balance



Site Details	
Landfill Licence No.	
Landfill Name	
Landfill Levy Area	
Landfill Address	
Landfill Contact Phone	
Period (start date - end date)	

	Temporary Storage carry over	Previous Period	This Period
	<u>May be</u> subject to allowable		0
Levy paid	rebate claim		
	Not subject to allowable		0
	rebate claim		
No levy paid	Waste <u>not</u> levied		0

Input to Waste Mass Balance



Waste Stream	aste Stream Mass Determination		Levy applied this quarter	Waste Fate
		(tonnes)		
Packaged Waste Asbestos	Onsite weight		MSW	Disposal
Industrial Waste	Offsite weight		IND	Operational use
Municipal Waste	Conversion factor		PW B	Recovered resource
Fill Material		-	PW C	Temporary Storage (resource recovery)
Priority Waste - Cat B			PW D	Temporary Storage (operational use)
Priority Waste - Cat C			Soils Containing Asbestos	
Priority Waste - Cat D	Priority Waste - Cat D		Packaged Waste Asbestos	
Soil Containing Asbestos			Not levied	
Other	j		Allowable rebate claim	





Destination	Material Type	Operational use type	EPA 332.8 Activity
SA	Concrete	Construction	Haul Road Management Plan has been approved
VIC	Metal	Final Capping	Cover material is sourced from excavations within permissioned landfill area
NSW	Timber/green wast	e Cover material	
QLD	Plastic	Internal haul roads	
WA	Cardboard/paper	Landfill	
NT	Fill material		
TAS	Other		
ACT			
International			

Summary of calculation



Aggregated Flow model

Flow Label	Start	end	Material Fate	Tonnage	Description of flow
Waste-in	I	TS1	Temporary Storage (resource recovery)		0 Levied waste that is temporarily stored prior to Resource Recovery
Waste-in	ı	TS2	Temporary Storage (operational use)		Levied waste that is temporarily stored prior to Operational use or Disposal
Waste-in	ı	TS3	Temporary Storage (operational use)		Not levied waste that are temporarily stored prior to Operational use
Waste-in	I	Op	Operational use		0 Designated for operational use on entry to site
Waste-in	I	D	Disposal		0 Designated for disposal on entry to site
Temporary Storage	TS2	Op	Operational use		0 Levied waste removed from temporary storage for operational use
Temporary Storage	TS3	Op	Operational use		0 Not levied waste removed from temporary storage for operational use
Temporary Storage	TS2	D	Disposal		0 Levied waste removed from temporary storage for disposal
Waste-out	TS1	0	Recovered resource		0 From TS1 for resource recovery and subject to allowable rebate
Temporary Storage	TS2	0	Recovered resource		0 From TS2 for resource recovery and not eligible for Allowable rebate
Temporary Storage	TS	TS3	Temporary Storage (operational use)		Declared temporary stored waste prior to operational use
Waste-in	I	D	Disposal		0 Waste for disposal - levey exempt (disaster waste)

Amended for multistage flows

Flow	Aggregated data	Description of flow
Into TS	0	All waste into temporary storage subject to levy
Into TS3	0	All waste into temporary storage not subject to levy
TS1 to O	0	Temporary stored waste eligible for rebate
	0	Carry over till next reporting period - This could be eligible for allowable rebate if it was brought
TS1 through to TS2		onto site in a time frame shorter than 3 months.

Summary of calculation



Temporary Storage Balance

TS	TS waste movement	TS Balance	Description of temporary storage
TS1	0	0	TS Balance - carry over that may be subject to allowable rebate.
TS2	0	0	TS Balance - carry over that may <u>not</u> be subject to allowable rebate.
TS3	0	0	TS Balance - carry over where no levy has been charged

Mass Balance Equations

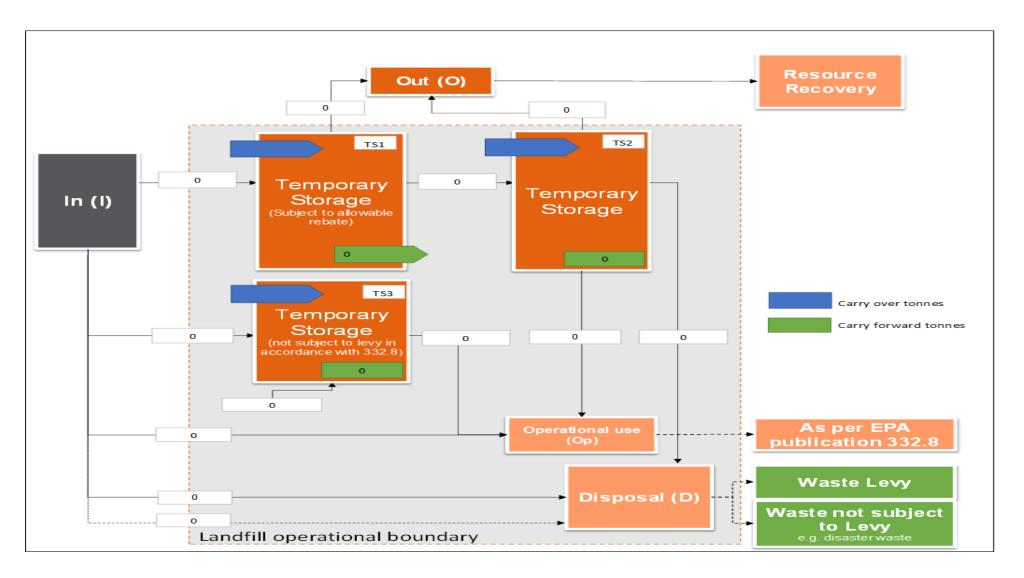
All materials handled

0 | I + TS1 (carry over) + TS2 (carry over) + TS3 (carry over) + TS3 (onsite won)

0 + Op + D + TS1 (balance) + TS2 (balance) + TS3 (balance)

Waste Mass Balance Outlook





Waste Mass Balance



Incoming (I) + Temporary Storage (TS1 – carried over from last period) + Temporary Storage (TS2 – carried over from last period) + Temporary Storage (TS3 – carried over from last period)

IS EQUAL TO

Disposed (D) + Operational use (Op) + Recovered Resource (O) + Temporary Storage (TS1 - balance) + Temporary Storage (TS2 balance) + Temporary Storage (TS3 – balance)



Site Details	
Landfill Licence No.	Example1
Landfill Name	Small Regional Landfill
Landfill Levy Area	Regional
Landfill Address	123 Waste Street, Landfill
	Heights, VIC
Landfill Contact Phone	07 1234 5678
Period (start date - end date)	1/04/2021 - 30/06/2021

	Temporary Storage carry over	Previous Period	This Period
	<u>May be</u> subject to allowable	340	220
Levy paid	rebate claim		
	Not subject to allowable	700	500
	rebate claim		
No levy paid	Waste <u>not</u> levied	500	1,760



Waste-in	Waste Stream	Mass Determination	Mass (tonnes)	Levy applied this quarter	Waste Fate
Waste-out					
Temporary Storage ▼	▼	•	▼	▼	▼
				Red - not a valid entry	Orange - issue with levy rate
					applied
					Red - not a valid entry
Waste-in	Municipal Waste	Onsite weight	678	MSW	Disposal
Waste-in	Municipal Waste	Offsite weight	2,600	MSW	Disposal
Waste-in	Municipal Waste	Onsite weight	21,000	MSW	Disposal
Waste-in	Industrial Waste	Onsite weight	3,500	PW D	Disposal
Waste-in	Industrial Waste	Onsite weight	4,500	PW C	Disposal
Waste-in	Industrial Waste	Onsite weight	18,000	IND	Disposal
Temporary Storage	Fill material	Conversion factor	1,500	Not levied	Temporary Storage (operational ι
Waste-in	Other	Conversion factor	24,000	Not levied	Operational use
Temporary Storage	Industrial Waste	Onsite weight	200	Not levied	Recovered resource
Waste-out	Industrial Waste	Onsite weight	340	Allowable rebate claim	Recovered resource
Temporary Storage	Fill material	Conversion factor	240	Not levied	Operational use
Waste-in	Industrial Waste	Onsite weight	220	IND	Temporary Storage (resource reco



Waste Type (from levy rebate	Further Information	Destination	Operational use type	Activity description	Description of operational use or planned use for levied wastes
list)		(Waste-out) ▼	▼	(as specified in EPA 332.8)	▼
Green - complete field				Orange - complete field Green - complete field	Green - complete field
			,		
use)			Cover material	Cover material is sourced from excavations wit	Daily cover sourced on site and stockpiled Rock and clay stockpiled prior to use
Metal Timber/green waste	Long term stockpile sent fo Short term stockpile manag		Construction		ROCK and Clay Stockpiled prior to use
Other	Short term stockpile manag	· vic	Cover material	Cover material is sourced from excavations wit	Daily cover used



Aggregated Flow model

Flow Label	Start	end	Material Fate	Tonnage	Description of flow
Waste-in	I	TS1	Temporary Storage (resource recovery)	220	Levied waste that is temporarily stored prior to Resource Recovery
Waste-in				0	Levied waste that is temporarily stored prior to Operational use or Disposal
	1	TS2	Temporary Storage (operational use)		
Waste-in				0	Not levied waste that are temporarily stored prior to Operational use
	1	TS3	Temporary Storage (operational use)		
Waste-in	1	Op	Operational use	24,000	Designated for operational use on entry to site
Waste-in	1	D	Disposal	50,278	Designated for disposal on entry to site
Temporary Storage	TS2	Op	Operational use	0	Levied waste removed from temporary storage for operational use
Temporary Storage	TS3	Op	Operational use	240	Not levied waste removed from temporary storage for operational use
Temporary Storage	TS2	D	Disposal	0	Levied waste removed from temporary storage for disposal
Waste-out	TS1	0	Recovered resource	340	From TS1 for resource recovery and subject to allowable rebate
Temporary Storage	TS2	0	Recovered resource	200	From TS2 for resource recovery and not eligible for Allowable rebate
Temporary Storage	TS	TS3	Temporary Storage (operational use)	1,500	Declared temporary stored waste prior to operational use
Waste-in	I	D	Disposal	0	Waste for disposal - levey exempt (disaster waste)



J 10	500

Temporary Storage Balance

TS	TS waste movement	TS Balance	Description of temporary storage
TS1	340	220	TS Balance - carry over that may be subject to allowable rebate.
TS2	200	500	TS Balance - carry over that may <u>not</u> be subject to allowable rebate.
TS3	240	1,760	TS Balance - carry over where no levy has been charged

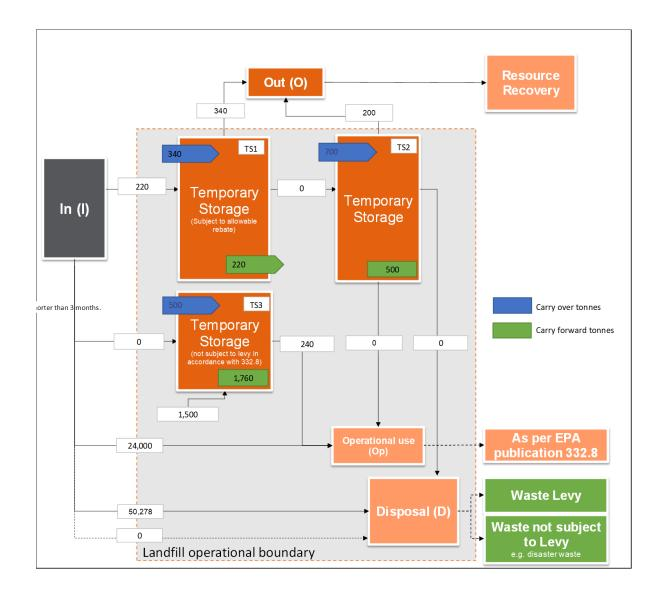
Mass Balance Equations

All materials handled

77,538 I + TS1 (carry over) + TS2 (carry over) + TS3 (carry over) + TS3 (onsite won)

77,538 O + Op + D + TS1 (balance) + TS2 (balance) + TS3 (balance)

Overall Waste Mass Balance









Waste Mass Balance Question Time



Please use the "raise hand" function in the toolbar to ask a question and make sure you take yourself off mute when speaking.

You can also type your question in the chat box.

Handy links and resources

- <u>Instructions</u> on how to sign up to the new <u>EPA Portal</u> to be ready to submit your July-Sept 2021 waste levy statement from 1 October 2021. Remember your log-in details won't transfer from the previous portal.
- Changes to permissions in the waste and resource recovery sector https://www.epa.vic.gov.au/about-epa/publications/1984
- Permissions https://www.epa.vic.gov.au/for-business/permissions/permits/types-of-permits
- Waste levy <u>www.epa.vic.gov.au/waste-levy</u>
- Learn more about calculating your waste load, and how to claim levy rebates for recycling of prescribed industrial waste, in the updated publication 332.8 Calculating the waste levy and allowable rebate.
- How to complete your waste levy statement and manage adjustments

Other useful website links

- Victoria's new waste laws
- General Environmental Duty
- <u>Environment Protection Act and Regulations</u>
- <u>Understanding your responsibilities</u>
- <u>Victoria's waste framework</u>
- Waste duties







1300 372 842 (1300 EPA VIC) epa.vic.gov.au







For languages other than English please call 131 450. Visit epa.vic.gov.au/language-help for next steps. If you need assistance because of a hearing or speech impairment, please visit relayservice.gov.au

This publication is for general guidance only. You should obtain professional advice if you have any specific concern. EPA Victoria has made every reasonable effort to ensure accuracy at the time of publication.